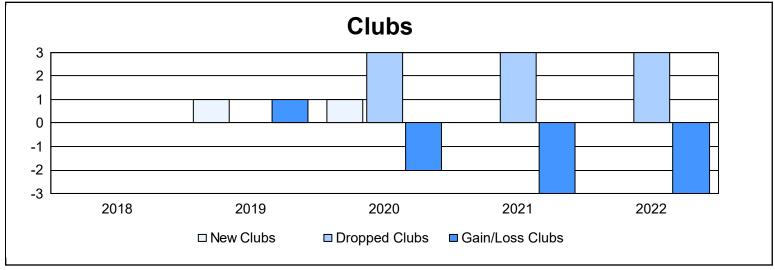
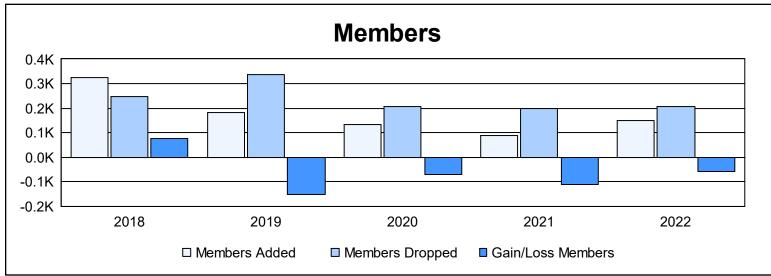
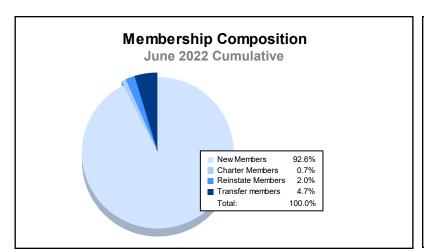
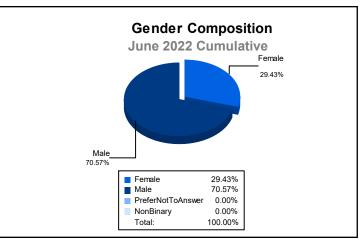
District 105CE As of June 2022 Cumulative

| Year | New Clubs | Dropped Clubs | Gain/ Loss Clubs | New Members | Charter Members | Reinstate Members | Transfer Members | Total Member Added | Total Members Dropped | Gain/ Loss Members |
|-----------|--------------|------------------|------------------------|----------------|--------------------|----------------------|---------------------|--------------------------|-----------------------------|--------------------------|
| 2017-2018 | 0 | 0 | 0 | 284 | 2 | 16 | 22 | 324 | 247 | 77 |
| 2018-2019 | 1 | 0 | 1 | 135 | 24 | 5 | 19 | 183 | 336 | -153 |
| 2019-2020 | 1 | 3 | -2 | 84 | 30 | 4 | 16 | 134 | 206 | -72 |
| 2020-2021 | 0 | 3 | -3 | 66 | 6 | 7 | 11 | 90 | 200 | -110 |
| 2021-2022 | 0 | 3 | -3 | 137 | 1 | 3 | 7 | 148 | 205 | -57 |
| Average | 0 | 2 | -1 | 141 | 13 | 7 | 15 | 176 | 239 | -63 |









MBR0065 Page 2 of 2 11/17/2022 4:32:07PM